

Table Of Contents

Introduction

—A Global Tire Company	3
—A Strong Presense All Around the World	4
_advan <u>z</u> tech	(
-Giti OEM	8
Product Range	
-Tire Mapping	10
-Giti Motorsports Tires	12
-Giti Control	14
-Giti Comfort	20
−Giti 4X4	26
—Giti Van	30
—Giti RunFlat	34
-Tire Knowledge	36
-OEM Partners	38
-OEM Partnerships & Awards	39

A Singapore Based Global Tire Company

Giti Tire has been in the tire business for more than 70 years. The company has become one of the world's largest tire manufacturers, serving customers in more than 130 countries.





4 R&D in Germany, USA, China, Indonesia, and 1 testing center in Indonesia



Manufacturing Plants 3 in China, 1 in Indonesia 1 in the US



Offices

Singapore, Indonesia, Malaysia, China, U.S., Canada, U.K., Germany, France and

More than

Employees

More than

Points of Sale In more than 130 countries





A Strong Presence All Around the World







Shanghai, China

As a Singapore based global tire company, one of Giti Tire's strengths is its international reach encompassing distribution, facilities, OEM fitments, and brand-driven motorsports.

This begins from Giti's 10 offices, five manufacturing plants in three countries, and tire sales in more than 130 countries around the world, and continues with Giti's highly diverse team-members, partners, and activities globally.

Just having a number of global offices is not enough. True international-connectivity is to have all aspects of the company working together, to best execute strategy, production, and sales on both global and local levels.



International Accreditations





























advanztech

Giti utilizes state of the art equipment and high technologies to bring to reality forward-thinking innovative ideas.

The centers operate as one globally integrated R&D system with a shared technical knowledge management platform - AdvanZtech. There are a range of components that make up AdvanZtech, creating an all - encompassing platform that considers www.giti.com/en-us/product-services/advanztech driver needs from six key perspectives.





Ouiet and

Some noise is inevitable while driving. However Giti Tire's pattern noise simulation system optimizes the design of its tires to quiet down the noise from the tire and road interaction. This technology eliminates annoying tire vibrations by combining testing, modal and transmissibility analysis, and structural analysis, improving overall ride comfort.



Green and

Giti's low rolling resistance green and eco-friendly technologies reduce energy consumption, thus saving fuel, and protecting the environment. The low rolling resistance compound reduces friction between rubber molecules, which lowers energy consumption. This means less heat generation, less fuel, and better protection for the environment.



Safety

Giti Tire participates in leading global motorsports events and applies the technology and experience to everyday tires. Safety performance is the core value of Giti tires. Through in-depth research on tire compound, pattern, and structure, Giti develops and applies safety-focused technologies that ensure strong grip and stability in all road conditions and applications.



Quality and

Tire endurance and wear performance determine tire mileage and application life. Specially formulated compounds from Giti improve the strength of rubber and enhance wear resistance of the tire. Giti also optimizes tire structure and pattern design to distribute tire footprint friction energy evenly, thus extending tire wear mileage.



Precise

The contact area between the tire and road provides the forces for a vehicle's drive impacting control perfomance. Through simulation and test technology, Giti optimizes its tire structure - fine - tuning tire stiffness, improving grip, and optimizing handling response. Giti Tire improves the dry/wet grip performance of its tires through optimization of compound and pattern design.



Smart and

Giti is actively engaged in the next generation innovative tire technologies. The latest smart tire technologies help reveal hidden safety hazards opening new frontiers for improved safety and performance.



Top Auto Manufacturers Trust Giti

By providing consistantly high-quality products and cultivating strong relationships throughout the years, Giti has earned the trust of vehicle manufacturers around the world.





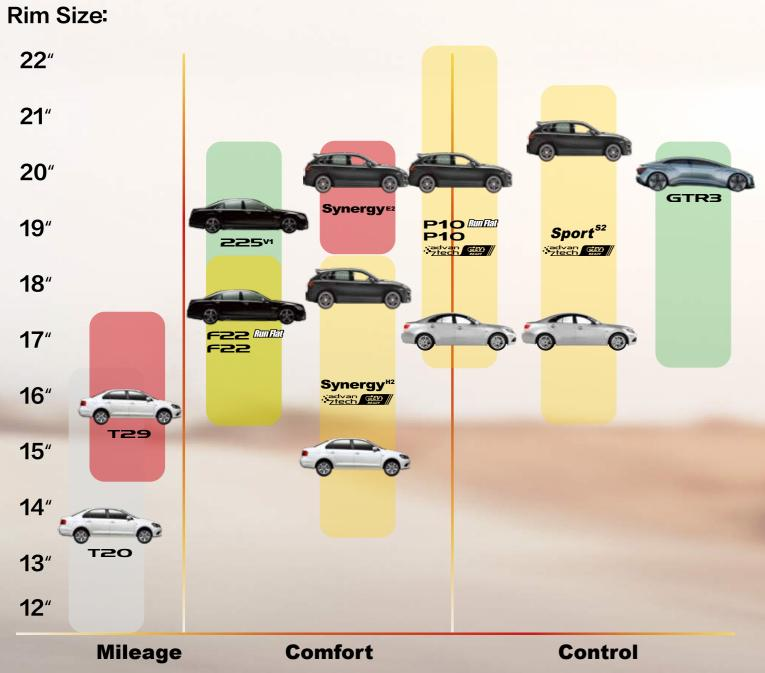
Electric mobility is experiencing a global breakthrough. With a longstanding commitment and history of environmental protection, Singapore-based Giti Tires proudly announces its Original-Equipment (OEM) tire supply partnerships with multiple automotive companies worldwide, featuring new products especially designed for electric vehicles.

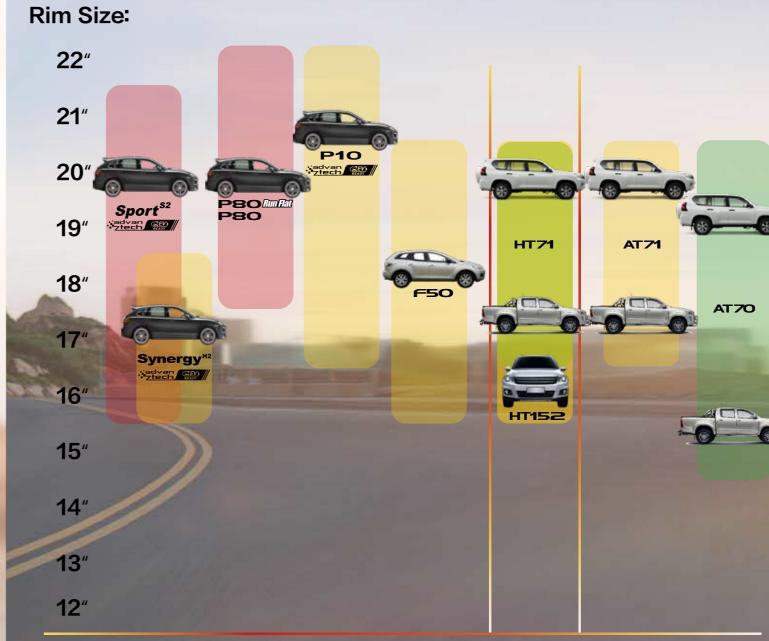




PCR Mapping

SUV & 4x4 Mapping









Urban

Highway

All Terrain

Giti Motorsports Tires:

Challenging the Toughest Terrains, Conditions, and Competitions Around the World.



MAXIMUM ENDURANCE OVER 24 HOURS

Giti is participating in the 24 Hours Nürburgring for the third consecutive year, with four cars that includes an all-female VW racing team



GTR 1

POWER UP TOMORROW'S RACING LEADERS

The Formula 3 Asian Championship series brings together top young drivers from around the world, competeing throughout Asia and the Middle East







DRIVING BIG PERFORMANCE IN SMALL CARS

Giti is the official supplier of the VW Fun Cup in the UK



Giti Compete GTR2



HIGHLY SPIRITED FOR SPORTS CAR **DRIVER CLUB**

Tires with superb handling and braking performance designed for sporty drivers



Giti Sport GTR3

NO ROADS? NO PROBLEM!

Giti's offroad tires were put to the test in the Borneo Safari race in Malaysia







TAKING ON THE SANDY DUNES **AND OTHER OBSTACLES**

Sand and other rugged conditions are handled with these desert-focused tires

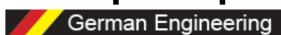


DESERTI

Giti*Sport GTR3*

100% STREET LEGAL

Motorsport Expert



The semislick in street legal, sports aligned and optimized for dry conditions. It's enhanced performance results in speeds of more than 300 km/h.

Rim size:

(17 - 20"

Aspect Ratio:

Max. speed:

30 - 45

(7) 270-300km/h



MOTORSPORT-DERIVED COMPOUND

Ensures Maximum Grip on Dry Roads/Trackst

SOLID OUTER SHOULDERS

High Lateral Stiffness Offers Exceptional Grip and Precise Handling During Cornering



SPECIAL BEAD DESIGN

Secure Tire-to-Rim Fit, Enhancing Vehicle Acceleration, Braking, and High-Speed Stability



SUPERB TIRE-ROAD CONTACT Optimized Pressure Distribution for

Enhanced Steering Precision

STRENGTHENED CASING STRUCTURE **Ensures High-Speed Stability**

		C				Currel	11			C	
	Size	Speed Rating	Load Index		Size	Speed Rating	Load Index		Size	Speed Rating	Load Index
17	225/45ZR17	W	94	19	245/35ZR19	Υ	93	20	305/30ZR20	(Y)	103
18	225/40ZR18	W	92		265/35ZR19	(Y)	98		245/35ZR20	(Y)	95
	255/35ZR18	W	94		305/30ZR19	(Y)	102		265/35ZR20	(Y)	95
	265/35ZR18	W	97		325/30ZR19	(Y)	101				
19	235/35ZR19	Υ	91		295/30ZR20	(Y)	101				





Rim size: **(4)** 16- 22"

Aspect Ratio:

Max. speed:

35-55

270 - 300 km/h



'-'7tech	EEV) READY

	Size	Speed Rating			Size	Speed Rating	Load Index	
	195/45R16	V	84	19	245/45R19	Υ	102	
16	205/45R16	W	87		*255/50R19	Υ	107	
	215/45R16	V	90		*255/55R19	Υ	111	
17	215/40R17	Υ	87		275/40R19	Υ	105	
	205/40R17	Υ	84		255/35R19	Υ	96	
	225/45R17	Υ	94		255/40R19	Υ	100	
	215/45R17	Υ	91		285/40R19	Υ	107	
	205/45R17	W	88		275/35R19	Υ	100	
	235/45R17	Υ	97		255/45R19	Υ	104	
	245/45R17	W	99		275/30R19	Υ	96	
	185/45R17	Н	78	20	*275/40R20	Υ	106	
18	235/45R18	Υ	98		*255/45R20	W	105	
	225/40R18	Υ	92		245/35R20	Υ	95	
	225/45R18	Υ	95		*245/45R20	Υ	103	
	245/45R18	Υ	100		*265/45R20	Υ	104	
	255/45R18	Υ	103		*275/45R20	Υ	110	
	235/40R18	Υ	95		255/35R20	Υ	97	
	255/35R18	Υ	94		*285/40R20	Υ	108	
	*255/55R18	Υ	109		*255/50R20	Υ	109	
	245/40R18	Υ	97		275/30R20	Υ	97	
	265/35R18	Υ	97		*265/50R20	W	111	
	255/40R18	Υ	99	21	*295/35R21	Υ	107	
	275/40R18	Υ	103		285/30R21	Υ	100	
19	235/35R19	Υ	91		275/35R21	Υ	103	
	245/35R19	Υ	93		*265/40R21	Υ	105	
	*235/55R19	W	105		*275/40R21	Υ	107	
	235/40R19	Υ	96		255/35R21	Υ	98	
	225/35R19	Υ	88		*255/40R21	Υ	102	
	225/40R19	Υ	93	22	*285/35R22	W	106	
	225/45R19	Υ	96		*315/30R22	Υ	107	



SMOOTH DRIVING

- Optimized pattern block geometry & sequence for low noise and smooth riding




- Strong center section for high speed stability and dry braking





ENHANCED GRIP

- Micro sipes provide suction effect for enhanced grip



- Balanced, stiff shoulders for precise steering and immediate response





WET DRIVING STRENGTHS

- 3 Wide grooves and an additional groove on the outer section for exceptional water drainage
- Innovative new tread compound for extremely short braking distances - Wet Label A
- 14% improved aquaplaning resistance from previous



	225/55R17	W	97
	235/45R17	W	94
18	215/45R18	W	93
	225/45R18	W	95
	225/50R18	V	95/99
	225/55R18	Н	102
	225/55R18	V	98
	235/40R18	W	95
	235/45R18	Υ	98
	235/50R18	V	101
	235/55R18	V	100
	235/60R18	V	103
	245/40R18	Υ	93
	245/45R18	V	96
	245/45R18	W	100
	245/50R18	W	100
	245/60R18	V	105
	255/55R18	V	109
19	225/45R19	W	92
	225/55R19	Н	99
	235/40R19	Υ	96
	235/45R19	V	99
	235/50R19	V	99
	235/55R19	V	105
	245/35R19	Υ	93
	245/40R19	W	98
	245/45R19	V	102
	245/50R19	V	105
	245/55R19	V	103

255/40R19

255/45R19 255/50R19

255/55R19 V

100

100

107

111

٧

17 235/55R17

225/50R17 W

radvan (EV) 7 tech READY

P10	Size	Speed Rating	Load Index
20	215/45R20	V	95
	235/45R20	V	100
	235/50R20	V/W	104
	235/55R20	W	102
	245/45R20	V/W	103
	245/50R20	V	102
	255/40R20	Υ	101
	255/45R20	W	101
	255/50R20	V	109
	255/55R20	W	110
	265/45R20	V	108
	265/45R20	W	104
	275/45R20	W	110
	275/50R20	W	109
21	235/45R21	V	101
	255/40R21	V	102
	255/45R21	V	106
	265/40ZR21	(Y)	105
	265/45R21	V	108
	275/45R21	W	110
	305/35ZR21	(Y)	109
22	265/40R22	V	106
	275/40R22	W	107

		Speed	Load	L
P10	Size	Rating	Index	l(
20	215/45R20	V	95	
	235/45R20	V	100	
	235/50R20	V/W	104	
	235/55R20	W	102	
	245/45R20	V/W	103	
	245/50R20	V	102	
	255/40R20	Υ	101	
	255/45R20	W	101	
	255/50R20	V	109	
	255/55R20	W	110	
	265/45R20	V	108	
	265/45R20	W	104	
	275/45R20	W	110	K
	275/50R20	W	109	
21	235/45R21	V	101	
	255/40R21	V	102	
	255/45R21	V	106	
	265/40ZR21	(Y)	105	
	265/45R21	V	108	
	275/45R21	W	110	
	305/35ZR21	(Y)	109	
22	265/40R22	V	106	4
	275/40R22	W	107	I (
				1

ed ng	Load Index		(
	95		
	100		-
/	104		
	102		-
/	103		
	102		-
	101		
	101		-
	109		
	110		
	108		
	104	Clin.	
	110	(-	I
	109		
	101		_
	102		
	106		
	105		
	108		
	110		
	109		
	106	~ \$0	
	107		I

A high performance tire, the GitiControl P10 provides comfort and silent driving - bringing you
and your family a safe and fun ride.

Giti Control P10

Rim size:

EQUAL FORCE CASING DESIGN

Improves overall handling,

lowers irregular wear, and

increases tire life.

17 - 21 "

Aspect Ratio:

35 - 60

Max. speed:

300km/h



advanztech Giti Noise-Reduction Technology

Uses advanced computer calculation methods to get the most optimized pattern design, minimizing driving noise.

Giti A

QUIET AND COMFORTABLE
- Sound-muting water wave pattern
- Optimal design of variable pitch and dislocation
- Pipe noise optimization technology
PRECISE CONTROL
- 3d design of outer perimeter groove
- Optimized design of transverse groove's cutting angle



- Groove pre-deformation technology





- Widened & optimized positioning of longitudinal groove



* for SUV sizes

245/40R19 Y 98

GitiSport^{s2}

14

*275/35R22 Y 104

15



			09.103	
	Size	Speed Rating	Load Index	
3	255/55R18	W	109	COME
				- VIII CONF

	Size	Speed Rating	Load Index
18	255/55R18	W	109
19	235/55R19	W	101
	255/50R19	W	107
	255/55R19	W	111
20	265/45R20	Υ	104
	265/50R20	V	111
	285/45R20	Υ	112
21	295/35R21	Υ	107
22	265/40R22	V	106
	265/45R22	V	109

Giti

Control



Combining top technology and advanced wet/dry handling, the P80 is available in both standard and RunFlat versions, providing drivers with the upmost control.

Rim size: 18 - 22" **Aspect Ratio:** 35 - 55

Max. speed:

(240 - 300 km/h





★ A unique construction that locks together for greater rigidity when traction is needed most, without giving up handling and wear performance.



FORTABLE WHILE DRIVING

- Sufficient elastic of support ring, faster convergence while pulsation:




More comfortable in a normal tire pressure



PRECISE CONTROL

- Strong Cap ply with Aramid Fiber, with sidewall reinforce

Strengthen the crown and side wall, to improve the control performance



- Strong double-layer artificial silk materials: Enhance the impact of force of carcass and better control





SHORTER WET BRAKING DISTANCE

- Soft and smooth tread rubber with multi materials: Enhanced grip on wet ground











Giti Control 288

GitiControl 288's great looks come with great performance. This ultra-high performance tire for sedan vehicles delivers superior control and wet handling, while providing a quiet ride for luxury loving drivers.

Rim size: **(17 - 20 "** **Aspect Ratio:**

Max. speed:

35 - 55

270 - 300 km/h



advanztech Giti Noise-Reduction Technology

Uses advanced computer calculation methods to get the most optimized pattern design, minimizing driving noise.

Size	Speed Rating	Load Index	Size	Speed Rating	Load Index	Size	Speed Rating	Load Index	Size	Speed Rating	Load Index
17 225/45R17	W	91	18 245/50ZR18	Υ	100	18 225/45R18	W	95	19 275/35R19	Υ	96
235/55ZR17	Υ	99	235/50ZR18	Υ	101	225/50R18	W	95	245/45R19	Υ	98
225/45R17	W	91	255/45ZR18	Υ	99	225/40R18	W	92	20 265/40ZR20	Υ	104
225/55R17	W	97	235/55ZR18	Υ	104	245/45R18	Υ	100	245/40ZR20	Υ	99
225/50R17	W	98	275/45ZR18	Υ	107	19 275/40ZR19	Υ	101	275/35ZR20	Υ	102
205/45R17	W	88	245/45ZR18	W	100	255/40ZR19	Υ	100	275/35ZRF20	Υ	102
18 235/45R18	W	94	245/50R18	W	100	255/45ZR19	Υ	104	275/35ZR20	W	102
255/40R18	W	99	255/40R18	W	95	275/40R19	Υ	101	245/40ZR20	W	99
225/45R18	W	95	275/40R18	Υ	99	235/45R19	V	95	245/40R20	W	99
225/40R18	W	92	235/50R18	V	97	245/40R19	Υ	98			



Giti Control SW880

For performance-minded individuals with premium SUV vehicles, the GitiControl SUV880 uses an advanced asymmetrical tread pattern and tread compound for outstanding cornering ability in wet and dry conditions.

Rim size: **(17 - 20 "** **Aspect Ratio:** 40 - 60

Max. speed:

240 - 300 km/h

advanztech Giti Noise-Reduction Technology

Uses advanced computer calculation methods to get the most optimized pattern design, minimizing driving noise.

	Size	Speed Rating	Load Index		Size	Speed Rating	Load Index
17	255/60R17	V	106	20	245/45ZR20	W	103
19	235/50R19	V	99		275/40ZR20	Υ	106
	265/50ZR19	Υ	110		275/45ZR20	Υ	110
	275/45ZR19	Υ	108		295/40ZR20	Υ	110





For drivers and families who seek an overall terrific combination of comfort, safety, mileage, and fuel savings — the GitiSynergy H2 offers German Engineering and AdvanZtech development for both mid and high-range vehicles.

Rim size:

Aspect Ratio:

50 - 70

210 - 300 km/h

Max. speed:



	Size	Rating	Index		SIZ
14	185/60R14	Н	82	17	225/55
	175/65R14	Т	82		215/55
	165/70R14	Т	81		*235/65
15	185/60R15	Н	88		*225/65
	195/65R15	Н	95		*215/60
	185/65R15	Н	88		205/50
	185/65R15	Т	88		225/50
	205/65R15	Н	99		*235/55
	195/65R15	Н	91		*215/65
	195/60R15	Н	88		225/55
	195/65R15	V	91		215/50
	175/65R15	Н	84		*215/55
	185/55R15	Н	82		205/55
	195/50R15	V	82		*225/60
	195/55R15	V	85	18	*235/50
	185/65R15	Т	92		*225/50
16	205/60R16	Н	96		*235/60
	*215/65R16	Н	98		*215/55
	205/55R16	V	91		*225/55
	205/55R16	н	91		*225/60

96

91

97

99

99

91

205/60R16

205/55R16

215/55R16

215/60R16

225/55R16 195/55R16

195/55R16

195/55R16

195/55R16 205/55R16

175/60R16 205/65R16

GitiSynergy

		Kating	maex
17	225/55R17	٧	97
	215/55R17	Н	98
	*235/65R17	V	108
	*225/65R17	V	102
	*215/60R17	Н	96
	205/50R17	Υ	93
	225/50R17	Υ	98
	*235/55R17	V	99
	*215/65R17	V	99
	225/55R17	Υ	101
	215/50R17	Υ	95
	*215/55R17	W	94
	205/55R17	W	95
	*225/60R17	V	99
18	*235/50R18	V	97
	*225/50R18	W	99
	*235/60R18	W	107
	*215/55R18	V	99
	*225/55R18	V	98
	*225/60R18	V	100
	*235/55R18	V	104
	*255/55R18	T	105
	*235/60R18	T	103

215/50R18

*225/55R19

	A	
)
•	<u> </u>	

LONGEVITY AND FUEL SAVINGS

- Optimized pattern block geometry & sequence for low noise and smooth riding
- Improved rolling resistance for lower emissions and fuel savings. RR label A in selected sizes





COMFORT AND SAFETY

- Large center blocks with 3D tread grooves deliver the utmost grip for better driving safety even on the wettest
- Contact (SFC) provides a better contact area where the tread meets the road. This profile also prevents tyre deformations while minimizing shoulder wear for longer






T 92

V

WET DRIVING STRENGTHS

- 4 Wide grooves for exceptional water drainage (3 grooves for section < 195)
- Innovative new tread compound for extremely short braking distances - Wet Label A
- 4% improved aquaplaning resistance from previous generation



	Size	Speed Rating	Load Index
19	155/70R19	Q	84
20	195/55R20	Н	95



Rim size:

19 - 20 "

NARROW SECTION

- Reduced drag, better aerodynamics

GitiSynergy^{E2}

Aspect Ratio:

55 - 70

Optimized for Electric and ULRR-focus vehicles, this Ultra-Low Rolling Resistance tire combines

Max. speed:

(7) 160-210 km/h

smooth driving, low-energy usage, and advanced design to take performance to new limits.

- Reduced rolling resistance
- Reduced tyre deformation



HIGH ASPECT RATIO

- Increased circumference
- Increase contact patch (+14% vs a standard 205/55R16)
- Improved handling



LARGE DIAMETER

- Reduced tyre deformation
- Improved rolling resistance



SPECIFIC LOW ENERGY COMPOUND

- Reduced Rolling resistance
- Long lasting wear life
- Outstanding grip on dry and wet roads



NEW PATTERN DESIGN

- Advanced pitch ratio for silent tyres
- Specific 3 wide grooves for water evacuation
- Hard shoulder blocks for dry handling



Giti A

16 215/65R16

215/65R17

225/65R17

235/65R17

215/60R17

215/60R17

225/60R17

235/65R17

235/60R18

235/55R18

225/60R18

215/55R18

215/55R18

225/60R18

225/60R18

225/55R18

235/65R18

225/55R18

235/60R18

225/55R18

225/55R18

215/55R18

235/55R18

215/55R18

225/60R18

225/55R18

235/60R18

225/55R18

235/55R18



An SUV tire which highlights silence and comfort.

Rim size:

16 - 20"

Aspect Ratio: 50 - 65

Max. speed:

(7) 210 - 240 km/h

advanztech Giti Noise-Reduction Technology

The unique noise-reduction technology not only reduces the noise decibel value, but also improves the ride comfort. Lower rolling resistance and shorter braking distance on wet ground, bring pleasant and safe driving experience to drivers.



99

107

225/55R19

235/60R19

235/50R19

225/55R19

235/55R19

235/60R19

255/45R20

99

102

104

99

96

96

99

100

95

100

100

98

106

98

103

98

98

95

100

95

100

98

103

98

V

COMFORTABLE AND QUIET

- Accurately adjusted tread pattern block length and sorting order, realizing spectrum adjustment of pattern



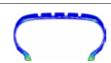
-Reduces pattern noise, improving the ride comfort

- Multi-angle design of pattern grooves, to effectively suppress tire ground noise:

Reduces noise caused by pumping effect



- Silent design of tire outline and construction, and intelligent simulation evaluation method: Reduces noise caused by tire construction vibration





ENERGY SAVING, ENVIRONMENT PROTECTION

- Dispersion-improved nano-silica reinforcing material, drastically reducing the amount of friction
- Restrains rising temperatures and reduces heat from tires, to save energy and fuel





WET DRIVING SAFETY

- Improved hydrophilic compound, combining with the sipe system to break through residual water film: Increases the ground area, improving grip strength on wet surfaces







A new generation of green energy-saving tire, developed to meet the needs of alternative energy vehicles with large torque and heavier body weight. Using strict OEM requirements as the standard, to maximize the energy-saving advantages of tires and vehicles.

Rim size:

Aspect Ratio:

45 - 55

(7) 210 - 270 km/h

Max. speed:



(6) 16 - 20 '

advanztech Giti Noise-Reduction Technology

Uses advanced computer calculation methods to get the most optimized pattern design, minimizing driving noise.



MINIMIZE WEAR AND TEAR FOR MORE ENERGY SAVINGS

- Lighter and stronger carcass and cap materials for a smoother ride: Reduced weight and energy consumption



- A new low-rolling resistance tread compound with multi-end modified solution polymerized styrene butadiene rubber(SSBR): Reduction of tread heatgeneration Reduced energy consumption



1

- Equipped with second-generation tire RR prediction technology: Lowered thickness of tread rubber and reduced energy loss





STRONG GRIP STABLE RIDE

- Blended with synthetic rubber with high styrene content and high moisture-resistant silica: Provides excellent wet grip



- Strong tread pattern design and gradual depth structure of the main groove: Greatly improves overall tire shoulder rigidity, providing a more convenient driving response, stronger grip, andmore sensitive steering





LESS NOISE MORE COMFORT

- S4-band pattern block variable pitch design, reducing the sharpness of tires hitting the road surface: Reduced instantaneous impact noise



A passenger car tire which highlights silence and comfort.

Rim size:

(4) 16 - 18"

Aspect Ratio:

40 - 65

Max. speed:

(7) 180 - 270 km/h



advanztech Giti Noise-Reduction Technology

The unique noise-reduction technology not only reduces the noise decibel value, but also improves the ride comfort.Lower rolling resistance and shorter braking distance on wet ground, bring pleasant and safe driving experience to drivers.



94

93

94

101

94

97

92

95

97

95

225/45R17

225/55R17

225/50R17

215/55R17

205/50R17

235/50R18

235/45R18

245/40R18

215/50R18

225/45R18

225/50R18 235/50R18

225/45R18

91

88

95

COMFORTABLE AND QUIET

- Accurately adjusted pattern length and alignment Reduces noise of the patterns, improving ride comfort



- Multi-angle design of pattern grooves, to effectively suppress tire ground noise:

-Reduces noise caused by pumping effect



- Silent design of tire outline and construction, and intelligent simulation evaluation method: Reduces noise caused by tire construction vibration





ENERGY SAVING, ENVIRONMENT PROTECTION

- Brand new silicon-oriented technology and mixing technology, decreasing heat from rubber

- Reduces heat from tire and rolling resistance, saving fuel





WET DRIVING SAFETY

- High-dispersion nano-silica and sipe system combines to break through residual water film: Improved hydrophilicity to shorten braking distance and improve the safety on wet ground





Ultra-high mileage and durability. New technology includes reduced noise. Perfect for ride hailing vehicles and optimized for EV cars.

Rim size: **(2)** 15 - 17 " **Aspect Ratio:**

50 - 65

Max. speed:

(7) 210 - 240 km/h



EQUAL FORCE CASING DESIGN Improves overall handling. lowers irregular wear, and increases tire life.



advanztech Giti Noise-Reduction Technology

Uses advanced computer calculation methods to get the most optimized pattern design, minimizing driving noise.



84

88

91

94

99

99

99

93

98

103

95

101

106

Н

Size

185/60R15

185/65R15

195/65R15

205/55R16

205/60R16

205/65R16

215/60R16

205/50R17

215/55R17

215/65R17

215/50R17

225/55R17

225/65R17

MILEAGE AND QUIET

- Reinforced carbon black with tiny particle and high molecular structure, to offer high mileage performance



- New design sipes to ensure the tread rigidity and decrease the noise





ENHANCED GRIP

- Two wider steel belt plies with high molecular material, enhance the tread rigidity, decrease the transformation and ensure the good grip and excellent handling



- Deeper sipes and decoration sipes: even decoration worn out, the sipes still exist which can ensure the grip in the later period



Giti


- Three wider grooves improve the tread block rigidity and wet grip/braking





COMFORT AND SAFETY

- Optimized apex improves the sidewall rigidity and offers the god handling and comfort. High tension bead steel helps avoid the breakage and keep inner tire pressure and ensure the drive safety



Giti

185/65R15

195/65R15

185/65R15

205/60R16

205/55R16

215/60R16

215/60R16

205/60R16

Giti

Comfort



This tire is designed for passenger cars, providing a great value and overall driving experience. It promises outstanding mileage and strong body construction to protect you from road hazards on your journey.

Rim size: 12 - 16" **Aspect Ratio:** 50 - 75

Max. speed:

(7) 190 - 240 km/h

EQUAL FORCE CASING DESIGN Improves overall handling, lowers irregular wear, and increases tire life.



advanztech Giti Noise-Reduction Technology

Uses advanced computer calculation methods to get the most optimized pattern design, minimizing driving noise.

	Size	Speed Rating	Load Index		Size	Speed Rating	Load Index
12	145/70R12	Т	69	15	175/60R15	Т	81
13	155/65R13	Н	73		175/65R15	Н	84
	165/65R13	Т	77		185/55R15	Н	82
	165/70R13	Т	83		185/60R15	Н	84
	175/60R13	Н	77		185/65R15	Н	88
	175/70R13	Т	82		195/55R15	Н	85
	185/70R13	Т	86		195/60R15	Н	88
14	155/65R14	Т	75		195/65R15	٧	91
	165/60R14	Н	75		205/65R15	٧	94
	165/70R14	Н	81		205/70R15	Т	96
	175/60R14	Н	79	16	185/55R16	Н	83
	175/65R14	Н	82		195/50R16	V	84
	175/70R14	Н	84		195/55R16	Н	91
	185/60R14	Н	82		205/55R16	٧	91
	185/65R14	Н	86		215/60R16	Н	95
	185/70R14	Н	92		225/60R16	Н	98
	195/60R14	Н	86		235/60R16	Н	100
	195/70R14	Т	95				
	205/60R14	Н	88				

205/75R14 S 95

Giti

Comfort

24

DURABILITY AND MILEAGE

- Reinforced sidewall technology
- Strong impact resistance of the sidewall





- Mutual-support pattern block design: Enhanced tread rigidity and less chipping



- 5-pitch pattern design and 72-pitch arrangement: Less noise for more comfort





- Double-layer steel belt and cap ply structure with high
- Strong tire crown for stable driving
- Increasing durability and mileage







Giti Comfort 228^{V1}

This newly upgraded tire provides the advantages of comfort and low noise, while also delivering great control and handling for premium and modern vehicles.

Rim size: 16-18" **Aspect Ratio:**

Max. speed:

45 - 65

(2) 210 - 270 km/h



advanztech Giti Noise-Reduction Technology

Uses advanced computer calculation methods to get the most optimized pattern design, minimizing driving noise.

	Size	Speed Rating	Load Index	Size	Speed Rating	Load Index	Size	Speed Rating	Load Index
1	6 205/55R16	٧	91	16 225/55R16	W	95	18 235/45R18	V	94
	205/65R16	٧	95	17 215/50R17	V	91	245/45R18	V	100
	195/60R16	Н	89	225/45R17	V	90			
	215/55R16	V	93	235/45ZR17	W	93			
	225/55ZR16	W	95	235/50R17	V	96			
	205/45R16	Н	87	215/45R17	V	91			
	215/45R16	٧	90	225/50R17	V	94			
	205/60R16	V	92	215/55R17	V	94			
	205/55R16	٧	91	205/50R17	W	93			
	205/55R16	V	91	18 225/45R18	V	95			



Giti Comfort 520^{V1}

Feel at ease when driving! This newly upgraded comfort SUV tire adds even more performance to its focus on comfort and safety, allowing for great breaking and control in multiple conditions.

Rim size:

Aspect Ratio:

Max. speed:

45 - 65

210 - 240 km/h



25

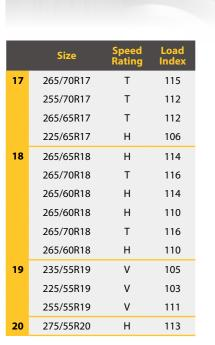
(17 - 21 "

advanztech Giti Noise-Reduction Technology

Uses advanced computer calculation methods to get the most optimized pattern design, minimizing driving noise.

	Size	Speed Rating	Load Index		Size	Speed Rating	Load Index
17	215/60R17	Н	96	18	255/60R18	Т	112
18	235/50R18	V	97	21	255/45R21	Н	102
	215/55R18	Н	95				
	235/65R18	V	106				





r.

Giti A

Giti Xross #7771

A next-generation high-mileage tire specially designed for pick-ups and on-road SUVs.

Rim size:

17 - 20 "

Aspect Ratio:

55 - 70

Max. speed:

Giti A

(7) 190-210 km/h



EQUAL FORCE CASING DESIGN Improves overall handling, lowers irregular wear, and increases tire life.



advanztech Extra Durable Technology

Combination of tread compound, pattern design, and overall casing structure that significantly improves tire durability and rigidity.



HIGH WEAR RESISTANCE FOR LONGER MILEAGE

- Nanoscale-reinforced rubber tread compounds Enables tight bonding between filling molecules for higher wear resistance



- Dynamic pressure balancing technology Optimizes tread contour for better performing wearresistance and tire contact pressure distribution for minimized irregular wear and extended mileage



LOWER NOISE FOR INCREASED COMFORT

- Cross-shaped groove design for noise reduction Cross-shaped groove effectively disperses airflow and reduces vibration, thereby reducing noise - Innovative tread block noise reduction technology

Reduces impact of tread blocks on the road surface

for lower noise and greater comfort

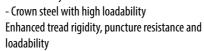




26

STRONGER CASING FOR HIGHER LOADS

- High-strength casing construction Casing build with next-generation high-strength polyester fiber for 30% higher strength and increased safety





	Size	Speed Rating	Load Index
17	225/65R17	Т	102
	LT245/65R17	S	105/102
	LT265/65R17	S	120/117
18	265/60R18	S	110
	265/70R18	S	116
	235/60R18	Т	103
	LT285/60R18	S	121/118
	265/65R18	Т	114
	265/70R18	Т	116
19	255/60R19	Н	109
20	LT285/50R20	S	119/116



OFF-ROAD PERFORMANCE

EQUAL FORCE CASING DESIGN

Improves overall handling,

lowers irregular wear, and

increases tire life.

- Special detail design at the bottom of groove : reduce stone residue



Giti A

- Open transverse groove design: effectively remove sediment and improve off-road performance





NOISE REDUCTION PER FORMANCE

- Shoulder one-third transverse groove design : block noise transmission



- Segmented discontinuous transverse trench design: improve stiffness and reduce noise



27



The Giti4x4 AT70 is Giti's premium off-road offering, featuring an attractive and aggressive pattern. Utilizing tank-inspired technology, its durability on all types of road conditions is ideal for the adventurer in you.

Rim size:

15 - 20 "

Aspect Ratio: 50 - 75

Max. speed:

(7) 180-190 km/h

EQUAL FORCE CASING DESIGN Improves overall handling, lowers irregular wear, and increases tire life.

advanztech Extra Durable Technology

Combination of tread compound, pattern design, and overall casing structure that significantly improves tire durability and rigidity.

	Size	Speed Rating	Load Index	
15	31×10.50R15LT	S	104/101	1
	LT235/75R15	S	109	
16	LT235/70R16	S	104/101	
	LT245/75R16	S	120/116	
	LT245/70R16	S	111/109	
	LT265/70R16	S	117/114	
	LT225/75R16	S	118/116	2
	245/70R16	Т	111	
	255/70R16	Т	111	
	265/70R16	S	112	
	265/75R16	S	116	
	245/70R16	S	107	
17	LT265/65R17	S	120/117	
	245/75R17	Т	112	
	285/65R17	S	116	
	265/65R17	Т	112	
	LT265/70R17	R	121/118	
	255/65R17	Т	110	
	255/65R17	T	110	

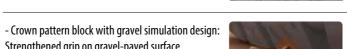
r.

		Size	Rating	Index
1	18	265/60R18	S	110
		285/60R18	T	116
1		265/65R18	T	114
6		265/60R18	T	114
9		255/65R18	T	111
4		265/60R18	T	114
6	20	265/50R20	T	111
		265/55R20	T	113
		275/55R20	T	117



OFF-ROAD PERFORMANCE - Increased tread width:

Improved grip



- Tread compound with higher natural rubber conten Tougher tread with higher resistance to cutting

Strengthened grip on gravel-paved surface





28

SAFE AND DURABLE

-3-layer casing +5-layer sidewall: Increased strength for higher casing impact resistance



- Sidewall thickness up to 5.0 mm: Protects the sidewall from piercing



- 3.5 mm high "quardrail" protection bar: Blocks gravels to reduce sidewall damage







Giti*4X4 🖫* 152

The Giti4x4 HT152 is a top-level highway-terrain tire, offering great mileage and distance driving - as well as enhanced wet grip and safety features for your driving assurance.

Rim size: **16 - 20** " **Aspect Ratio:** 50 - 70

Max. speed: 190 - 210 km/h



EQUAL FORCE CASING DESIGN Improves overall handling, lowers irregular wear, and increases tire life.

advanztech Extra Durable Technology

Combination of tread compound, pattern design, and overall casing structure that significantly improves tire durability and rigidity.

	Size	Speed Rating	Load Index		Size	Speed Rating	Load Index		Size	Speed Rating	Load Index		Size	Speed Rating	Load Inde
16	215/65R16	Н	98	17	225/65R17	Н	99	18	235/60R18	Н	103	20	285/50R20	V	116
	215/70R16	Н	100		235/55R17	Н	102		235/50R18	Н	97		275/60R20	Н	115
	225/70R16	T	103		235/60R17	Н	102		245/60R18	Н	105				
	235/70R16	Н	106		235/65R17	Н	104		255/60R18	Н	112				
	245/70R16	T	111		245/65R17	Н	111		265/60R18	Т	110				
	255/70R16	Н	111		265/65R17	Т	112		265/60R18	Н	110				
	265/70R16	T	112		265/70R17	T	115		255/60R18	Н	108				
17	215/60R17	Н	96	18	215/55R18	Н	95		225/60R18	Н	104				
	225/55R17	Н	97		235/55R18	Н	100	19	225/55R19	Н	99				
	225/60R17	Н	99		225/55R18	Н	98		245/55R19	Н	103				





A specially-designed tire for SUV/4x4 vehicles, balancing strong off-road capabilities with a comfortable on-road drive.

Rim size:

Aspect Ratio: 60 - 75

Max. speed: (7) 170 - 190 km/h

15 -18"

EQUAL FORCE CASING DESIGN Improves overall handling, lowers irregular wear, and increases tire life.

advanztech Extra Durable Technology

Combination of tread compound, pattern design, and overall casing structure that significantly improves tire durability and rigidity.

	Size	Speed Rating	Load Index		Size	Speed Rating	Load Index	Size	Speed Rating	Load Index		Size	Speed Rating	Load Index
15	LT215/75R15	S	100/97	16	LT245/70R16	S	111/109 16	LT275/70R16	S	119/116	17	LT275/65R17	S	121/118
	LT225/75R15	S	102/99		LT245/75R16	S	120/116 17	225/60R17	T	99	18	285/60R18	Т	116
	LT235/75R15	R	104/101		LT265/70R16	S	117/114	235/65R17	T	104				
16	215/65R16	Т	98		LT265/75R16	S	119/116	LT265/70R17	S	121/118				



205/65R16C 107/105 235/65R16C 115/113 205/75R16C 113/111 205/70R17C

Giti

Van

115/113

Mileage, productivity and wellbeing.

increases tire life.

Rim size:

Aspect Ratio:

16 - 17 "

65 - 70

EQUAL FORCE CASING DESIGN Improves overall handling, lowers irregular wear, and

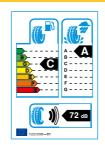
advan7tech Extra Durable Technology

Combination of tread compound, pattern design, and overall casing structure that significantly improves tire durability and rigidity.



DURABILITY AND MILEAGE

- Combines with the ultra flat tyre design contour Extraordinary mileage performance, with a smooth
- Advanced compound, features a label A on the wet



- Pattern design is suits to handle gravel and small stones that can penetrate the tire and create slow
- Robust carcass construction and reinforced side walls



155R12C LT

155R13C LT

165/70R13C LT

175R13C LT

175/70R14C LT

185R14C LT

195R14C LT

205R14C LT

205/70R15C LT

195/75R16C LT

83/81

90/88

88/86

97/95

95/93

102/100

105/103

107/105

104/102

110/108

GitiVan 600

The GitiVan 600 is known for its consistency and durability, providing commercial van drivers with an all-around tire they can trust.

Rim size:

Aspect Ratio:

70 - 75

Max. Load:

462 to 1060 / tire

Giti /

EQUAL FORCE CASING DESIGN Improves overall handling, lowers irregular wear, and increases tire life.




advanztech Extra Durable Technology

Combination of tread compound, pattern design, and overall casing structure that significantly improves tire durability and rigidity.



DURABILITY AND MILEAGE

- Double-layer high-strength steel belt and high-strength nylon cap ply: Enhanced tread rigidity, eliminating deformation



- High-strength casing with polyester ply: Increased casing strength



- Continuous and large pattern block design: Increased tread block rigidity, eliminating irregular



- Wear-resistant tread compound formula for commercial vehicles: Higher wear resistance





	Size	Speed Rating	Load Index
12	145R12C LT	N	86/84
	155R12C LT	R	88/86
14	205R14C LT	Q	113/111
	195R14C LT	Q	110/108
	205/75R14C LT	S	113/111
16	215/65R16C LT	Т	109/107
	215/65R16LT	Т	113/110
	215/65R16C	Т	109/107
	215/65R16LT	Т	113/110
17	235/60R17C LT	Т	117/115
	235/60R17LT	T	112/109
	235/60R17LT	T	112/109
	235/60R17LT	Т	112/109

EQUAL FORCE CASING DESIGN Improves overall handling, lowers irregular wear, and increases tire life.

advan7tech Extra Durable Technology

Combination of tread compound, pattern design, and overall casing structure that significantly improves tire durability and rigidity.



LARGE SHOULDER BLOCK WITH INTEGRATED SIPES

- Comfortable and quiet drive





CIRCUMFERENTIAL RIB DESIGNED WITH LATERAL SIPES

- Excellent grip on both wet and dry road condition. Lower noise level and improve mileage for longer service





THREE WIDE CIRCUMFERENTIAL GROOVES

- Effective dispense water. Reduce aquaplaning and better handling on wet road condition





GitiUtility 668^{v1}

The GitiUtility 668v1 is a modern and highly popular commercial light truck pattern, focused on durability and mileage that enhances your driving efficiency and experience.

Max. Load:

975-1500 / tire



EQUAL FORCE CASING DESIGN

Improves overall handling, lowers irregular wear, and increases tire life.



advanztech Extra Durable Technology

Combination of tread compound, pattern design, and overall casing structure that significantly improves tire durability and rigidity.




DURABILITY AND MILEAGE

- Double-layer high-strength steel belt and high-strength nylon cap ply: Enhanced tread rigidity, eliminating deformation



- FEA construction:

Optimizes and uniformly distributes contact pressure, Improve wear performance Good performance against irregular wear



- Strong bead design: Improved bead durability, delivering longer service life



- Applied high modulus and low-shrink polyester ply: Strong casing, delivering good load carrying performance for longer service life



- Shallow sipe design: Good wet grip

33



32



Drive with **Peace of Mind**

GO UP TO 80 KM/H **FOR UP TO 80 KILOMETERS** IN THE EVENT OF A PUNCTURE



Giti Tire RunFlat Benefits

PEACE OF MIND

Giti's RunFlat tires give drivers the confidence that they won't be stranded with a flat tire.



THE INNER **SUPPORT RING**

Inside the tire supports the vehicle after a loss of air pressure, allowing the tire to function and the vehicle to continue on the road.

MORE TRUNK SPACE

Giti's RunFlat tires eliminate the need for a spare tire, allowing for more space to put the things that matter most to you.



With Spare Tire



Using RunFlat Tire






Giti RunFlat Technology

Drive with peace of mind at zero air pressure



Special grade rubber for the More steel cords in the bead



air pressure



Drive safely for 80km at zero Bead allows the tire to firmly grip to the wheel

Drive comfortably at normal air pressure



Optimize distibution of stress points in the inner support



Allow flexible sidewall for higher riding comfort



GitiControl P10 Run Fattiell

	Size	Speed Rating	Load Index	Advantage	Features	Ber	nefits
18	245/45R18 225/45R18	W	100 95	Safe driving with zero air pressure	Special support rubber ring	Special support rubber ring with thick bead wire	Strong holding of tire to rim
	225/50R18 235/50R18	W V	95 97	More comfortable driving under normal air pressure		Optimized support and uniform stress	Sufficient elasticity of support rubber and faster convergence during vibration
	245/50R18 245/40R18	W Y	100 97		排稿!	Increased pattern stiffness and wider main groove, together with three- dimensional chamfer design	Good handling and prompt response, efficient water disperse capacity and more stable while cornering
19	245/50R19 255/50R19 245/40R19	W V Y	105 107 98	Sporty and comfortable	5)	High dispersive silica in the tread compound	Improve adhesion on wet load surface
	275/35R19 245/45R19	Y Y	96 98			Full freedom pattern dislocation optimization technology and Bird-feather bionic curve on the bottom of main groove	Scatter air flow in main groove and disperse impact energy with load surface to reduce noise
20	275/40R19 255/45R20		101 101			J	1



17 225/60R17 **18** 255/55R18

19 235/55R19

20 255/45R20

16 205/60R16 205/55R16

225/55R16 **17** 205/55R17 225/50R17 225/55R17 225/45R17

255/50R19

275/40R20

315/35R20 W

GitiControl P80 Run Fattire

Load Index	Advantage	Features	Benefits				
99	Safe driving with zero air	Special support rubber ring	Special support rubber ring with thick bead wire	Strong holding of tire to rim			
109	pressure		trick bead wife				
101	More comfortable driving		Optimized support and uniform	Sufficient elasticity of support			
107	under normal air pressure		stress	gence during vibration			
101	-		3D pattern design to optimizes				
106			wide footprint and contact area	Increase road holding and water evacuation on wet			
110	Short wet braking distance		and wide groove	surface			
	and a second second	+ + +	Dedicated fomulation of tread compound	High grip			



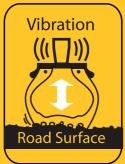
GitiComfort F22 Run Faitire

Speed Rating	Load Index	Advantage	Features		Benefits	
٧	92	Safe driving with zero air	Special support rubber ring	Special support rubber ring with	Strong holding of tire to rim	
V	91	pressure		trick bead wire		
W	95	More comfortable driving		Optimized support and uniform	Sufficient elasticity of support rubber and faster convergence	
V	91	under normal air pressure		stress	during vibration	
W	94		THE REAL PROPERTY.	Multiple groups of pattern	Targeted to solve the noise	
W	97			block dislocation arrangement	generated by the tire beating the ground	
W	91	Quiet and comfortable		The four main grooves are designed with high density mesh water breaking dislocation sipe	Effectively puncturing the water film, increasing the rubber grounding space, higher safety in wet ground	
				RR SimTech 2.0 simulation technology	Reduce crown deformation and energy loss caused by hysteretic work during tire movement	

General Function of Tires for All Types of Vehicles



1. Weight-bearing
Air pressure and tire
construction are important
factors to carry and sustain
the weight of vehicles.



2. Absorb shocks
Air pressure and tire
construction reduces initial
road vibrations and shocks
before being muted again
by the suspension.

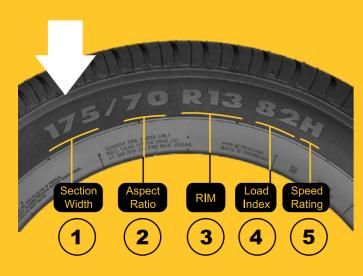


3. Delivering power from the engine
Tires serve to deliver power from the engine to move the vehicle and also provides traction and braking performance.



4. Translating steering wheel movement Tires are very important in controlling the direction of the vehicle, which will determine the maneuvering capability and stability in driving.

Understand Tire Size



Tires have its 'language' to communicate in the form of a series of numbers and letters to indicating data specification, brand and type. It is universal and has been agreed by all tire manufacturers worldwide.

Here are the meanings of these codes:

- 1. Tire width (in mm)
- A tire's aspect ratio is the dimensional relationship of the tire's section height to section width, expressed as a percentage.
- 3. Diameter of wheel (in inches)
- 4. Load Index
- 5. Speed Index

Understand Load Index and Speed Rating

The Speed index is an assigned letter ranging from J to Z that corresponds to the reference maximum speed at the associated load index. Refer to the load index and speed rating tables below.

These two elements put together are called the service description and are mutually dependent. The table below gives the load index and the speed symbol with their corresponding value.

UTQG (Uniform Tire Quality Grades) Rating

The UTQG (Uniform Tire Quality Grades) rating is a labeling requirement by the U.S Department of Transportation for all tire manufacturers. The label of UTQG represents a tire's Treadwear, Traction and **Temperature** resistance. Traction and temperature resistance ratings are specific performance levels, while treadwear ratings are assigned by manufacturers following tests conducted and are reliable when comparing tires of the same brand.



The UTQG rating comprises of 3 components. Treadwear

The treadwear grade indicates the wear rate of a tire and is a comparative rating based on test conducted by tire manufacturers. The grades are not an indication of actual mileage, but can be used as a relative comparison. For example, a grading of 400 should last twice as long as a tire graded 200, given similar driving conditions in the same brand.

Traction

Traction rating is an indication of a tire's ability to stop on wet pavement. The braking distance is indicated by ratings of "AA" (highest braking ability), "A", "B" and "C". Traction rating only indicates straight line wet braking and does not indicate wet cornering abilities of the tire.

Temperature

Temperature resistance rating indicates the tire's ability to withstand heat. It is graded according to a properly inflated and not overloaded tire. It is graded from "C", being the lowest, to "B" and "A" ratings.

Load Index (Symbol and Maximum Load in Lbs & Kg)

LI	Lbs	Kgs	LI	Lbs	Kgs	LI	Lbs	Kg	LI	Lbs	Kg
71	761	345	81	1019	462	91	1356	615	101	1819	825
72	783	355	82	1047	475	92	1389	630	102	1874	850
73	805	365	83	1074	487	93	1433	650	103	1929	875
74	827	375	84	1102	500	94	1477	670	104	1984	900
75	853	387	85	1135	515	95	1521	690	105	2039	925
76	882	400	86	1168	530	96	1565	710	106	2094	950
77	908	412	87	1201	545	97	1609	730	107	2149	975
78	937	425	88	1235	560	98	1653	750	108	2205	1000
79	963	437	89	1279	580	99	1709	775	109	2271	1030
80	992	450	90	1323	600	100	1764	800	110	2337	1060

Speed Rating (Symbol and Maximum Speed in MpH &KmH)

	J	K	L	М	N	Р	Q	R	S	Т	Н	V	W	Υ
MpH	62	68	75	81	87	93	100	106	113	118	130	150	168	188
KmH	100	110	120	130	140	150	160	170	180	190	210	240	270	300

37

Note: A "ZR" may appear for tires having a maximum speed capability above 240km/h (150 mph)

PASSENGER CAR TIRE OEM PARTNERS



Passenger Car Tire Partnerships

Supporting More than 300 Models Worldwide

Automotive companies are very selective in choosing their tire partners. They need tire manufacturers that are of the upmost quality and consistency, with a focus on performance and safety as top priorities.

Why Choose Giti Tire?

Giti offers a wide selection of products tailored to all different needs and styles of driving. However, there a few consistent factors in all of the tires:

- Produced in top quality facilities in the US, China, and Indonesia
- Designed and tested by modern R&D facilities and teams in Europe, US, and Asia
- Use specially designed materials and patterns to make unique and advanced patterns
- Company and brand reputation trusted by drivers in 130 counties around the world











Gi	ti 🖊	
AUDI		m
AUDI	Size	Pattern
A6/A7	Size	rattern
	T145/65R20 105M	SPARE TIRE
		600
BAIC		
	Size	Pattern
D20	175/65R14 82H	Giti WINGRO
	185/60R14 82H	GitiComfort 221
SENOUA D50	205/50R17 93W	GitiComfort 228v1
ZHI XING X55	225/50R18 99H XL	GitiComfort 225
B80A	265/60R18 110H	Giti4×4 HT152
BEIJING X7	235/60R18 103H	GitiComfort 520V1
X65	225/60R17 99H	GitiComfort SUV520
ZHI DA	215/50R17 91V	GitiComfort
	205/60R16 92V	228v1

X25

MAGICCUBE

BYD		BYD
טוט	Size	Pattern
HAIBAO	3120	rattern
	225/50R18	GitiComfort 225V1
FO	165/60R14 75H	CHAMPIRO 128
F3	195/60R15 88H	WINGRO
SURUI	205/55R16 91V	GitiComfort 228
E5	205/55R16 94H	GitiTaxi 900
G6	205/60R16 92H	GitiComfort 221
S6	225/65R17 102H	GitiComfort SUV520
E6	235/65R17 104H	GitiComfort SUV520
HAN	245/50R18 100V	GitiComfort 225 V1
	245/45R19 98V	P10 (静音棉)
HAN EV	245/45R19 98V	GitiComfort P10 GMS(PRO)
YUAN SUV	205/60R16 92V	GitiComfort 228v1
SONG	225/60R18 100H	GitiComfort SUV520
	225/65R17 102H	GitiComfort 520V1
QIN80	205/55R16 94V	GitiComfort 225
E6 TAXI	225/65R17 102H	GitiComfort 225

		(BYD
BYD		
	Size	Pattern
QIN PRO (FUEL)	205/55R16 94V	GitiComfort
00	205/50R17 93W XL	228v1
QIN PLUS	215/55R17 94H	GitiComfort F22
	225/60R16 98H	GitiComfort F22
TANG (DM)	255/50R20 109V	GitiControl P80
#-	245/45R20 103V	GitiComfort 225 V1
OIN PI US DMI	215/55R17 94V	GitiComfort
100	225/60R16 98V	F22
TANG (FUEL)	245/45R20 103W XL	GitiControl SUV880
	235/60R18 103V	GitiComfort SUV520
SONG PRO (DM)	225/60R18 100H	GitiComfort SUV 520
	235/50R19 99V	GitiControl SUV880
SONG PLUS	235/55R18 100V	GitiComfort F50
	235/50R19 99V	GitiComfort 225 V1
FRIGATE 07	245/50R20 102V	GitiComfort
8-8-	235/55R19 101V	225V1
SEAL	225/50R18	GitiComfort 225V1
BUICK		000
S	ize	Pattern

GitiComfort

195/65R15 91H

BAOJUN		9	CHAN
	Size	Pattern	
730	195/55R16	GitiComfort 228	LINMAX
S	205/55R16	GitiComfort 221 v1	
560	215/60R17	GitiComfort SUV 520	CS35 PLUS
510	205/60R16	GitiComfort 228v1	CS55 PLUS
Ling Asta	215/55R18 95V	GitiComfort F50	CS75
	215/60R17 96H	GitiComfort SUV 520	
			CS75 PLUS
BORGWA	ARD	V	49
	Size	Pattern	CS75 PLUS
BX5	225/65R17 102H	GitiComfort SUV 520	(GEN3)
BX3	215/60R17 96H	GitiComfort 520V	X70A Cos1
CHANGA	١N	W	Teach Laboratory of the Control of t
	Size	Pattern	
SL03	245/45R19	GitiControl P10	CHER
S7	235/55R19	GitiControl	
- AD-	255/45R20	P10	Arrizo5
Auchan x7 plus	225/55R19	GitiComfort F50	Arrizo5EV
EADO	195/65R15 91H	GitiComfort 228	Arrizo GX

GitiComfort

GitiComfort

GitiComfort

GitiComfort

221v1

228

228v1

195/50R16 84H

195/55R15 85V

205/55R16 91V

195/65R15 91V

CHANG	N.
	Size
LINMAX	205/55R16 91V
CS35 PLUS	225/45R18
CS55 PLUS	225/55R18
-	225/55R19
CS75	225/65R17 102
	225/60R18 100
CS75 PLUS	225/65R17
0-0	225/60R18 100
CS75 PLUS (GEN3)	225/55R19
X70A	205/65R16 95V
Cos1	225/65R17 102
CHERY	
	Size
E	185/60 R15 84
Arrizo5	205/50 R17 93
Arrizo5EV	205/55 R16 91
Arrizo GX	205/50R17 93V
Jetour X70	255/45R20 101
0	235/60R18 103

Pattern

GitiComfort

GitiComfort 228V1 GitiComfort F22

GitiComfort F50

GitiComfort F50

GitiComfort F50

GitiComfort

GitiComfort

GitiComfort SUV520

Pattern

GitiComfort 228

GitiComfort 228v1

GitiComfort 228v1

GitiComfort F22

GitiControl

GitiComfort

P80 SUV

F50

255/45R20 101H GitiComfort F50

CHERY		Q
	Size	Pattern
Jetour X70EV	235/60R18 103H	GitiComf F50
Jetour X90 Plus	255/45R20 101H	GitiComf F50
Chery Tiggo 5x	215/60R17 96H	GitiComf F50
200	215/55R18 95H	GitiComf 520V1
Chery Tiggo 7 Plus	225/60R18 100H	GitiComf F50
Tiggo8	235/55R18 101H	GitiComf SUV520v
Tiggo8 Plus	235/55R18 101H	GitiComf F50
Omoda	215/60R17 96H	GitiComf
-0-0	215/55R18 95H	F50
CITROEN	l	
	Size	Pattern
C4 SEGA	205/55R16 91V	GitiContr 280v1
C6	225/55R17 97V	GitiComfo 228v1
=00		
ELYSEE	195/55R16 87H	GitiComf
ELYSEE	195/55R16 87H 185/65R15 88H	GitiComfo 221
ELYSEE C3-XR		

BEIJING

205/50R16 87V

195/55R15 85V

215/50R17 95H

225/45R18 95V

LT265/75R16

112/109S 6PR

225/60R18 100H

GitiComfort

GitiComfort

GitiComfort

AdventuroAT

GitiComfort

SONG MAX

(FUEL) / DM

QIN PRO (DM)

228V1

225V1

228

Pattern GitiXross HT71 265/65R18 114H



215/55R17 94V

225/50R18 99H

215/55R17 94V

225/60R16 98V

GitiComfort

GitiComfort

225

Jetour X70 Plus





Selected Passenger Car Tire OEM Partners Listings



CHEVROLET



CAVALIER		
	185/65R15 88H	GitiComfort 220V1

COBALT 185/75R14 89T CH VP	HAMPIRO P1
----------------------------	---------------

SAIL 3		
	175/70R14 84T	GitiComfort 220V1

CAPTIVA		
	255/45 ZR20 101Y	CHAMPIRO HPY

SPIN	
MA	1

CHAMPIRO 95/65 R15 91H ECO



GitiComfort 195/65R15 91H 228



DAIHATSU

	Size	Pattern
Ayla	155/80 R13 79T	CHAMPIRO
	175/65 R14 82T	ECO
Luxio		

TOTAL STREET	195/65 R15 91H	CHAMPIRO BXT
New Terios	215/65 R16 98S	SAVERO SUV

New Ierios	215/65 R16 98S	SAVERO SUV
Rocky	205/65 D16 05H	

OCKY	205/65 R16 95H	CHAMPIRO ECOTEC
2-0-0	205/60 R17 94H	

Sigra	155/80 R13 79T	CHAMPIRO ECO
	175/65 R14 82T	

A	185/70 R14 88H	CHAMPIRO ECO-G

0

j	
	Pattern
60R16 92H	GitiComfort 221

RUIQI	255/70R16 111T	Giti4×4 AT70
3-8	245/70R16 111S XL	Giti4x4 HT150

DONGFENO

	225/55R17 101H	GitiComfort SUV520
LINGZHI	215/65R15	C:+: WINCDO

	100H	GITI WINGKU
JOYEAR X5		
	215/60R17 96H	GitiComfort

JOYEAR X3		
	215/65R16	GitiComfort
The second second	102H	SUV520

JOYEAR XV	215/65R16 102H	GitiComfort SUV520

ESEMKA

	Size	Pattern
BIMA 1.2/1.3	175/65 R14C 6PR 90/88T	MAXMILER PRO

FIAT		FIRT
	Size	Pattern

FIAT		
	Size	Pattern
Fiat500	S135/80R14 84M	SPARE TIRE

Panda	T125/80R15 95M	SPARE TIRE

FORD		
	Size	Pattern
EQUATOR SPORT	235/55R18 100V	GitiComfort F50

FOTON		(A)
	Size	Pattern
TUOLUZHE	265/65R17 112T 265/70R16 112T	SAVERO HT PLUS

42

FOTON Pattern FENGJING 195R15C LT AND THE REAL PROPERTY. GitiVan 600 MPX E 205/70R15 100S WINGRO 195/70R15C LT MAXWAY 104/101R SAPLI

SAIO	P245/70R16 107T	SAVERO HT PLUS
MARS 7	265/70R18	GitiXross HT71
MARS 9		

Giti 4X4 AT71

UAC	C'	Datte
GAC		9

		Size	Pattern
Tr	rumpchi M6	215/55R17 94H	GitiComfort F22
Tr	rumpchi GS3		

PAR P	215/55R18 95H	GitiComfort F50
Trumpchi GS4		
	225/60R17 99H	GitiComfort F50

Trumpchi GS5		
50	235/50R19 99V	GitiComfort F50

Trumpchi GA4	205/55R16 91V	GitiComfort F22
EMPOW	225/60R18	GitiComfort F50
	235/50R19	GitiComfort 225V1

	225.50R17 94V	GitiComfor
	225/45R18	F22
ENADOW/		

900		
CS4		
ECO D	225/60R17	GitiComfort F50

225/45R18

GitiControl

HYBRID

GAC		6
	Size	Pattern
CS3	215/55R18	GitiComfort F50
M6	215/55R17 94H	GitiComfort F22
ЕМКОО	235/55R19 101V	GitiComfort 225V1
GEELY		
	Size	Pattern
EMGRAND GS	225/45R18 95V 225/50R17 94V 205/60R16	GitComfort 228v1

205/50R17 93W

245/45ZR18

215/55R17 94V

225/65R17 102H

225/60R18 100H

235/55R18

235/50R19

215/55R17 94V

215/60R16 95V

205/55R16 91V

205/65R15 94H

195/60R15 88H

205/55R16 91V

215/50R17 91V

EMGRAND EC7 215/55R16 93V

225/60R17 99H

225/65R17 102H

GitiComfort

GitiControl

GitiComfort

GitiComfort

GitiComfort

GitiComfort

GitiComfort

GitiComfort

228V1

GitiComfort

GitiComfort

GitiComfort

GitiComfort

GitiComfort

F50

F50+

SUV520

280v1

228v1

EMGRAND EV

EMGRAND EC8

GEELY		
	Size	Pattern
EMGRAND GL	205/55R16 91V	- GitiComfort
0 0	205/50R17 93W	228 V1
NL-4AB	225/65R17 102H	GitiComfort SUV 520
	225/60R18 100H	GitiComfort F50
FY11/NL-5	235/55R18	GitiComfort F50
VF11	215/60R17 96H	GitiComfort F50
	225/55R17 97V	GitiComfort 228V1
	235/50R18 97V	GitiComfort F22
VF12	225/60R17 99H	GitiComfort 225
-07	225/55R18 98V	GitiComfort F22
FS11	215/60R16	GitiComfort
	215/55R17	F22
SX11	215/60R17	GitiComfort SUV520
-A-	215/55R18	GitiComfort F50
SS11	205/50R17	GitiComfort
0 0 =	195/55R16	F22
SX12	215/60R17	GitiComfort F50
GE13	225/50R17 94V	
	225/45R18 95V	GitiComfort F22
GE15	205/60R16	GitiComfort 228v1
FE-6	205/55R16 91V	GitiComfort 280V1
FE-3MA	195/65R15 91H	Giti Taxi 900
MPC-CN6	225/55R18	GitiComfort 225V1
XINRUI/PREF- ACE	215/55R17	GitiComfort F22

GEELY		
	Size	Pattern
XINGYUE L		Circ
	245/45R20	GitiComfor 225V1
The state of		
BOYUE COOL		GitiComfor
TO.	225/55R18 98V	F50
BOYUE L		
	245/45R20 103V	GitiComfor
E 0-0		225V1
CLEACL	_	Č
GLEAGL		Datter
PANDA	Size	Pattern
ANDA	165/60R14 75H	WINGRO
4		
		Ca
GREAT W	VALL	Co
	Size	Pattern
ORA		CitiConstant
000	215/50R18 96V XL	GitiComfort 225 V1
ENGJUN EV		
AN	P235/65R17 108T XL	SAVERO HT PLUS
-0-0	AL .	1 LU3
230	105/65045 6511	GitiComfort
	185/65R15 88H	228
WINGLE	235/70R16 106T	SAVERO HT
A ALE	235/70К16 1061	PLUS
4	215/75R15 100S	Giti4×4 HT1
SHANHAIPAO	265/6024245	Giti4×4
50 C	265/60R18 114H XL	HT71
CHENGYONGPAO		Giti4×4
	265/60R18 114H XL	HT71
		-6
HAIMA		Č
	Size	Pattern
55	215/60R17 96H	GitiComfort
dia Cons	215/65R16 102H	SUV520
300		
25	225/60R18 100H	
as Asia	225/60R18 100H 225/55R19 99H	GitiComfort 520V1

VISION S1



Pattern

ECO

185/65 R15 88H

175/65 R15 84T

215/55 R17 94V

175/65 R15 84T

185/65 R15 88H

175/70R14 84T

Size

CHAMPIRO

CHAMPIRO ECO

CHAMPIRO

CHAMPIRO

CHAMPIRO

Pattern

220

Pattern

221 v1

GitiComfort

D

JETOUR

ECO

ECO

W







155/70 R13 75T

155/70 R13 75T

CHAMPIRO

CHAMPIRO

ECO

HAVAL		REATIGUE
	Size	Pattern
H-DOG	235/60R19 107H XL	GitiComfort F50
X-DOG	225/60R18 100H	
	235/60R19 107H XL	GitiComfort F50
	235/65R18 106V	
XIAOLONG MAX	225/60R18 100H	GitiComfort F50
F5	235/60R18 103H	GitiComfort SUV520
H6 COUPE	225/65R17 102H	GitiComfort SUV520
H6	225/65R17 102H	GitiComfort
	235/60R18 103H	SUV520
H5	P235/65R17 104T	SAVERO HT PLUS
	235/65R18 106V	GitiComfort 520V1
H2	235/55R18 100V	GitiComfort SUV520
H1	205/60R16 92H	GitiComfort 221
M6	225/65R17 102H	GitiComfort SUV 520
HOZON		W
	0:	

235/65 R16C

MAXMILER PRO

Neta U5

HINO

BUS DUTRO

205/60R16 92H	GitiComfort 221
225/65R17 102H	GitiComfort SUV 520
	*
Size	Pattern
225/60R18 100H	GitiComfort F50
245/45R19	GitiControl P10 GMS
	Θ
Size	Pattern

HONDA

MOBILIO

NEW JAZZ

E

HYUNDAI

JETOUR

NEW JAZZ

		JAC
JAC		9,70
	Size	Pattern
IEVA50	205/50R17 93W XL	GitiComfort 225
A30	185/65R15 88H	GitiComfort 221
S2MINI	185/65R15 88H	GitiComfort 221
S3	205/55R16 94V XL	GitiComfort 221v1
S4	215/50R17 95V XL	GitiComfort F22
S5	225/55R18 98V	GitiComfort SUV 520
S7	235/60R18 103H	GitiComfort F50
M4	215/65R16 102H XL	GitiComfort 225
M5	225/60R17 99H	GitiComfort 225
M6	215/65R16 102H XL	GitiComfort 225
	235/50R18 101H	GitiComfort F22
SUNRAY	185/75R16LT 102/99R 8PR	GitiVan 600
E10X	165/65R14 79T	GitiComfort 220
E20X	205/55R16 94V 205/50R17 93W XL	GitiComfort 221 v1 GitiComfort 225
EV3	205/55R16	GitiComfort F50
	205/50R17	GitiComfort 225V1

		ISUZU
ISUZU		15020
	Size	Pattern
BUS ELF	225/75 R16C 118/116R	MAXMILER PRO
TRAGA	195 R14C 8PR 106/104R	MAXMILER PRO
GANK	245/70R16	Giti 4x4 HT150
-0-0	255/65R17	SAVERO HT PLUS
SUZUTO	255/65R17	SAVERO HT PLUS
MU-X	255/60R18	Giti 4X4 HT152
NEW-LINGTUO	255/65R17 110S	SAVERO HT PLUS
JMC		IMC IMC
YUE HU 7	Size P265/70R16 112T	Pattern SAVERO HT
	245/70R17 110T	Giti4×4 HT152
KIA		KIA
NIA	Size	Pattern
BIG UP	195 R14 106/104R	Maxmiler CX
KING KO	NG	
KING KO	Size	Pattern
Bus Elf	_	GitiComfort 221
1	185/60R15 84H	CHAMPIRO 128
CROSS	195/55R16 91H	GitiComfort 228
CK	175/65R14	WINGRO

LUXGEN		2	NISSAN
	Size	Pattern	
U6	215/55R17 94W	GitiControl 280v1	DATSUN GO
			DATSUN GO+ PANCA
YNK&C	0	F/MK#CO	
	Size	Pattern	3
06	215/60R17	GitiComfort	D22
	215/55R18	F50	-60
03	205/60R16	GitiComfort 228V1	PEUGEO
MAXUS			301
MAXOS	Size	Pattern	3 3 3
须 地	SIZC	rattern	408
	265/60R18 110H	Giti 4x4 AT70	1 0
G20	225/55R18	GitiComfort 225v1	NEW 2008
G50	215/55R17 98V	GitiComfort 228v1	PROTON
T60	245/70R16	Giti 4x4 AT70	SAGA
Г90	245/65R17 111H	Giti 4x4 HT152	EXORA
	265/60R18 110H	H1152	
	265/60R18 114T	Giti 4x4 AT70	X70
/90	215/75R16LT	GitiVan 600V1	
MAZDA		8	SAIC
	Size	Pattern	MG GS/ROEWE
VX1	185/65 R15 88H	CHAMPIRO ECO	MG3



215/65R16C 109/107T

215/65R16LT

113/110T

235/60R17LT 112/109T

GitiVan 600B

44

45

225/75 R16 10PR

MAXMILER





Selected Passenger Car Tire OEM Partners Listings



RENAULT

LOGAN

e	Pattern

DOKKER		
	185/65 R15 88T	GitiSynergy E1

LOGAN	185/65R15 88H	CHAMPIRO VP1
2	185/65 R15 88H	
900	195/55 R16 87H	GitiSynergy E1
	205/60 R16 92H	

SANDERO	185/65R15 88H	CHAMPIRO VP1
O THE REAL PROPERTY.	185/65 R15 88H 205/60 R16 92H	GitiSynergy E1
	195/55 R16 87H	GitiSynergy F2

STEPWAY		
	205/60 R16 92H	GitiSynerg E1

DUSTER		
E O	215/65 R16 98H	GitiPremiun SUV PX1

SEAT		
	Size	Pattern
IBIZA	185/70R14 88H	GitiSynergy E1

50.0	103/70114 0011	E1
ATECA PA		
	225/55R17 97V	GitiSynergy H2
ARONA		

_			
9	SGMW		
		Size	Pattern
C	CONFERO S		
	Take .	195/60 R15	CHAMPIRO

205/60R16 92H

	Size	Pattern
CONFERO S		
	195/60 R15 92H XL	CHAMPIRO ECO
FORMO		
	195/60 R15	CHAMPIRO

FORMO		
	195/60 R15 92H XL	CHAMPIRO ECO
ALMAZ	215/60 R17 96H	SAVERO SUV

ALMAZ	215/60 R17 96H	SAVERO SUV
ALMAZ RS		

215/60 R17 96H SAVERO SUV

SKODA		
	Size	Pattern
FABIA	185/70 R14 88H	GitiSynergy E1
KAROQ	215/60R16 95V	GitiPremium SUVPX1
KAROQ PA	225/55R17 97V	GitiSynergy H2
OCTAVIA	195/65R15 91H 205/55R16 91V	Comfort 221v1
SUPURB NF	195/60R16 89H	Comfort 228v1
THARU/YETI	T125/70R18 99M	SPARE TIRE

	103111	
SOUEAS	T	9
	Size	Pattern
LANCER	195/55R15 85V	GitiComfort 228
V3	185/60R15 84H	GitiComfort 221

T145/85 R18

SPARE TIRE

GitiComfort 520V1

	V3	185/60R15 84H	GitiComfort 221
	· m	185/65R14 86H	WINGRO
	DX3	215/55R18 95V	GitiComfort 520V1
	DVF		

235/55R18 100V

SHENLA	N	7
	Size	Pattern
57	235/55R19	GitiControl P10

SOKONINDO

•		Size	Pattern
	SUPER CAB	185 R14 102/100R	MAXMILER
		195 R14C 8PR 106/104R	PRO
	GLORY 580		

	225/60 R17 99H	SAVERO SUV
GLORY I-AUTO		
	225/55 R18 98V	SAVERO SUV

SUZUKI		
	Size	Pattern
CARRY PU	185 R14 102/100R	MAXMILER PRO

WAGON R	145/80 R13 75T	CHAMPIRO ECO
WAGON R GS		CHAMPIRO

SMART		-0
	Size	Pattern
SMART1#	235/50R18	GitiControl P10

ECO

VOLKSWAGEN TOYOTA

	Size	Pattern
AVANZA	185/70 R14 88H	CHAMPIRO ECO-G
AGYA		

50	175/65 R14 82T	CHAMPIRO ECO
CALYA	175/65 R14 82T	CHAMPIRO FCO

TO B	175/05 K14 821	ECO
NEW RUSH	215/65 R16 98S	SAVERO SUV

KIJANG INOVA	205/65 R16 95H	CHAMPIRO LUXE
RAIZE	205/65 R16 95H	CHAMPIRO
0.01	205/60 R17 94H	ECOTEC

VOLKSWAGEN

	Size	Pattern
CADDY 5	205/65R15 99H XL	
N.	205/60R16 96H XL	GitiSynergy H2
	215/55R17 98H XL	
T-CROSS	205/60R16 92H	GitiSynergy E1
50-0	205/55R16 91H	SPARE TIRE
THARU	225/55R17	GitiComfort F22
POLO PLUS		

185/65R15 88T

GitiComfort

T O EITO TITTE ETT		
	Size	Pattern
TOURAN NF	195/60R16 89H	Comfort 228v1
NCS GP	205/55R16 91V	GitiComfort 221v1
NCS NF	T125/70R18 99M	SPARE TIRE
LAVIDA	T125/70R16 96M	SPARE TIRE
NEW LAVIDA	195/65R15 91H	
	205/55R16 91H	GitiComfort F22
	225/45R17 91H	1 22
CRAFTER	205/70R17C	

115/113R 10PR

GitiVan HD1

205/75 R16

113/111R

	= 0	235/65 R16C 115/113R	
n	Atlas	T165/80R17 104M	SPARE TIRE

	115/113R	
Atlas	T165/80R17 104M	SPARE TIRE
Tiguan	235/55R18 100H	GitiComfort XA1
SANTANA	185/60R15 84T	GitiComfort 228
100	175/70R14 84T	GitiComfort 220v1
JETTA .	185/60R15 84T	GitiComfort 228
	175/70R14 84T	GitiComfort 220v1
PASSAT	235/45 R18 94H	GitiComfort
	235/40 R19 92H	A1
POLO NF	195/55R16 91V XL	GitiSynergy E1
T-ROC	215/60R16 95V	GitiPremium SUVPX1
	T125/70R18 99M	SPARE TIRE
GOLF 7	195/65R15 91H	Comfort
	205/55R16 91V	221v1
BORA NF	205/55R16 91H	GitiSynergy

WEY Pattern WEY VV7 255/45R21 102H -00 WEY P8 255/45R21 102H **YUDO** GitiComfort 205/60R16 92V 215/50R17 91V



www.giti.com

© 2023 Giti Tire Pte. Ltd. All rights reserved